### CITY OF SAN JOSÉ

## POLICE AND FIRE DEPARTMENT RETIREMENT PLAN

PENSION TRUST &
POSTEMPLOYMENT
HEALTHCARE
TRUST FUNDS OF
THE CITY OF
SAN JOSÉ,
CALIFORNIA



# POPULAR ANNUAL FINANCIAL REPORT

FOR THE FISCAL YEAR ENDED JUNE 30, 2019





#### THE BOARD



Vincent Sunzeri Chair



Andrew Gardanier Vice Chair




Nick Muyo, Trustee



Franco Vado, Trustee





Andrew Lanza, Trustee Richard Santos, Trustee



Vikas Oswal, Trustee




Ghia Griarte, Trustee



Eswar Menon, Trustee



Pam Foley, City Council Liaison



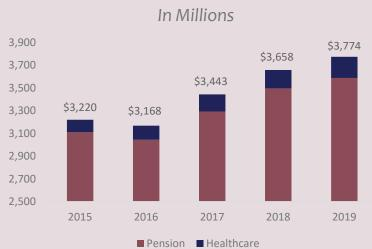
The Police and Fire Department Retirement Plan (Plan) is pleased to present the Popular Annual Financial Report (PAFR) which summarizes the Comprehensive Annual Financial Report (CAFR) for the fiscal year ended June 30, 2019. The financial data presented in the PAFR is derived from the CAFR and is consistent with Accounting Principles Generally Accepted in the United States of America (U.S. GAAP). The PAFR provides a concise summary of the Plan's financial position, investment performance and key accomplishments throughout the fiscal year. The Plan consists of a single employer Defined Benefit Pension Plan and a Postemployment Healthcare Plan.

This report is not intended to replace the CAFR, which provides a more complete overview of the Plan's financial position and operating results. For more indepth information, we encourage you to read the CAFR by visiting www.sjretirement.com and clicking on the Reports tab.

Roberto Peña, **Director Chief Executive** Officer

## FINANCIALS

#### **Total Net Position**



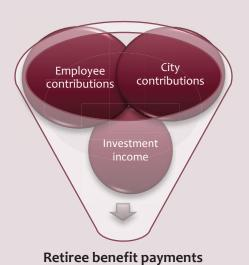


In Thousands	Net Position for the Defined Benefit Plan			Net Position for the Postemployment Healthcare Plans			
As of June 30,	2019		2018		2019		2018
Receivables	46,864		9,900		4,775		18,295
Investments at fair value	3,544,827		3,491,602		182,307		152,091
Capital assets, net	3,031		1,726		46		29
Total Assets	\$ 3,594,722	\$	3,503,228	\$	187,128	\$	170,415
Current liabilities	6,300		7,037		1,171		7,895
Total Liabilities	\$ 6,300	\$	7,037	\$	1,171	\$	7,895
Plan Net Position	\$ 3,588,422	\$	3,496,191	\$	185,957	\$	162,520

	Changes in			Changes in			
	Plan Net Position for the			Plan Net Position for the			
In Thousands	Defined Benefit Plan			Postemployment Healthcare Plans			
For the Period Ended June 30,	2019		2018		2019		2018
Employee contributions	24,811		23,841		13,315		16,127
Employer contributions	176,618		157,712		28,744		25,382
Net investment income	114,179		233,475		7,907		7,071
Total Additions	315,608		415,028		49,966		48,580
Retirement benefits	204,652		194,139				
Death benefits	13,162		12,102				
Refund of contributions	194		389				
Administrative expenses	5,369		5,464		126		159
Healthcare insurance premiums					26,403		27,686
VEBA transfer							7,897
Total Deductions	223,377		212,094		26,529		35,742
Net Increase in Plan Net Position	92,231		202,934		23,437		12,838
Beginning Net Position	\$ 3,496,191	\$	3,293,257	\$	162,520	\$	149,682
Ending Net Position	\$ 3,588,422	\$	3,496,191	\$	185,957	\$	162,520

<b>Membership</b> As of June 30, 2019				<b>Membership</b> As of June 30, 2018					
	Police				Police		•		
Retirees	Deferred	Active	Total	Retirees	Deferred	Active	Total		
Tier 1 Tier 2	Tier 1 Tier 2	Tier 1 Tier 2		Tier 1 Tier 2	Tier 1 Tier 2	Tier 1 Tier 2	_		
1,432	214 74	671 367	2,758	1,373	227 53	717 258	2,628		
	Fire				Fire		•		
Retirees	Deferred	Active	Total	Retirees	Deferred	Active	Total		
Tier 1 Tier 2	Tier 1 Tier 2	Tier 1 Tier 2		Tier 1 Tier 2	Tier 1 Tier 2	Tier 1 Tier 2			
886	40 5	541 121	1,593	877	39 4	561 103	1,584		

Years of		Average	Average			
Credited	M	onthly Final	Monthly			
Service	Av	erage Salary	Benefit			
0 - 5	\$	7,038	\$	2,268		
6 - 10	\$	5,624	\$	3,922		
11 - 15	\$	7,384	\$	4,587		
16 - 20	\$	8,987	\$	5,922		
21 - 25	\$	9,499	\$	8,193		
26 - 30	\$	9,428	\$	10,502		
31+	\$	8,657	\$	11,396		



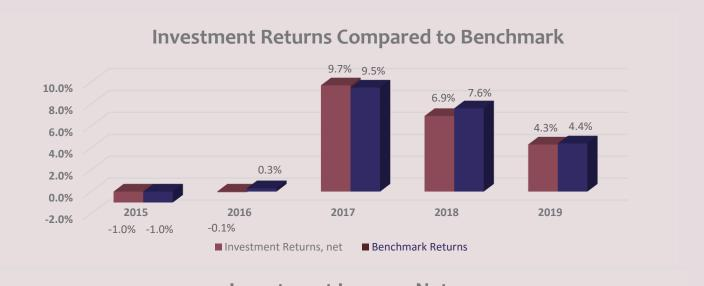
The Average Benefit Payment chart is a broad representation of average benefits paid to retirees and survivors. All tiers are combined in the calculation. The chart includes all members who have retired through June 30, 2019.

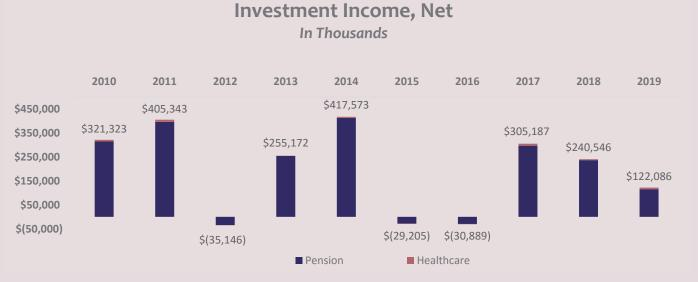


#### **PENSION - ASSET ALLOCATION**

AS OF JUNE 30, 2019



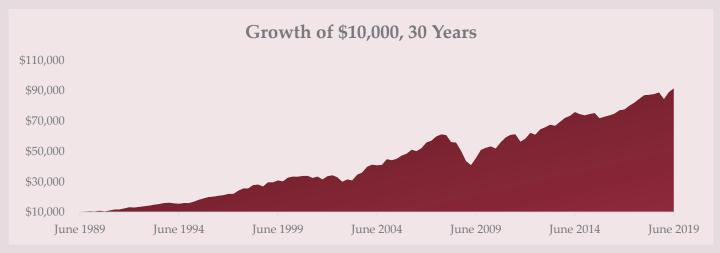


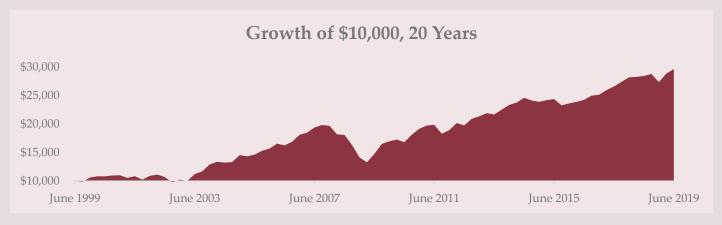


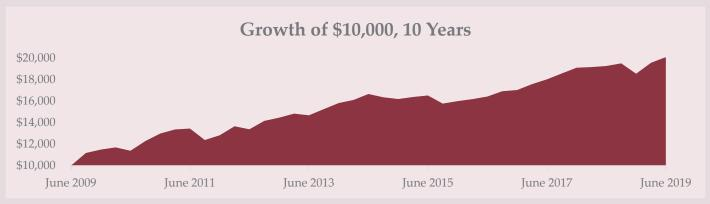


#### **INVESTMENTS**

These are graphic trends to show how much an initial investment of \$10,000 would be worth in the Retirement Plan's pension portfolio after 10, 20, and 30 years.








#### **Noteworthy Accomplishments**

Government Finance Officers Association of the United States and Canada (GFOA) has given an award for Outstanding Achievement in Popular Annual Financial Reporting to the Plan for its Popular Annual Financial Reporting for the fiscal year ended June 30, 2018. The Award for Outstanding Achievement in Popular Annual Financial Reporting is a prestigious national award recognizing conformance with the highest standards for preparation of state and local government popular reports.

In order to receive an Award for Outstanding Achievement in Popular Annual Financial Reporting, a government unit must publish a Popular Annual Financial Reporting, whose contents conform to program standards of creativity, presentation, understandability, and reader appeal.

An Award for Outstanding Achievement in Popular Annual Financial Reporting is valid for a period of one year only. The Plan has received a Popular Award for the third year for the fiscal year ended June 30, 2018. We believe our current report continues to conform to the Popular Annual Financial Reporting requirements, and we are submitting it to GFOA to determine its eligibility for another Award.



The Office of Retirement Services (ORS) implemented a new pension administration system that went live in February 2019; the implementation of the system started in March 2015. The implementation process spanned approximately 44 months and cost approximately \$9 million. The project completion was extended to the fall of 2019 to allow for the implementation of Measure F-related calculations in the Plan.

ORS launched the new member portal, MemberDirect, in the fall of 2019. https://memberdirect.sjretirement.com



Donna Busse

In March 2019, the Chief Operations Officer/ Deputy Director, Donna Busse, retired. ORS conducted a recruitment for the position and subsequently, Barbara Hayman, was promoted to Chief Operations/ Deputy Director effective May 2019.



Barbara Hayman

#### https://www.sjretirement.com/

Office of Retirement Services 1737 North First Street, Suite 600 San José, CA 95112-4505 Phone: 408-794-1000 or 800-732-6477 Fax: 408-392-6732

